

YEARLY SNAPSHOT:

FALL 2015 TO SUMMER 2016

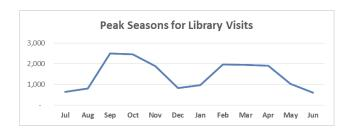
Library Outreach

Total library visits*: 17,517 (+15% from last year!)

Number of Patrons Assisted in Person*: 3,046 (+22%)

Number of on-site Reference Questions Answered*: **608** (+53%)

Number of online Reference Questions Answered*: 1248 (+72%)





Library Instruction

Class Visits:

61

Library Tours:

11

Embedded

classes: 48

Workshops:

35

Total

Headcount*:

1242

206 students enrolled in 8 IC Co75 Courses with a 73% success rate.





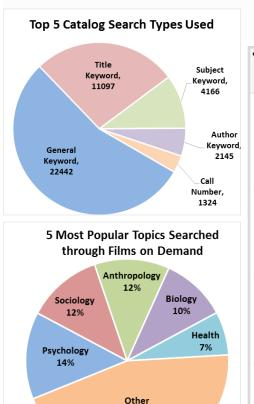
^{*}Statistics may count individual students for multiple interactions.

YEARLY SNAPSHOT: FALL 2015 TO SUMMER 2016

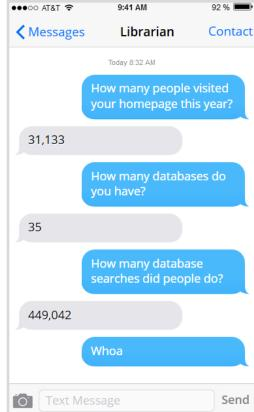
Online Searching

Total # Online Catalog hits: **10,659** (+22% from last year!)
Average # of Catalog Keyword Searches per Month: **3,088** (-44%)
Average # of Catalog Browse Searches per Month: **452** (+81%)





45%







Academic Search Complete 49,676 searches



Gale Virtual Reference 12,748 searches



Britannica Online 10,599 searches



Opposing Viewpoints
10.430 searches



Films on Demand 6,848 searches

Cerro Coso Community

College Library has



on Facebook!

